ADC AD-285

30-lb Capacity OPL Dryer

Standard Features:

- 30-lb. capacity
- 10.18 cu. ft basket volume
- 72,000 btu/hr heat input, 375 cfm. airflow
- Radial airflow
- Steel door with gasketless glass
- 6" diameter vent connection on top of dryer
- Steel door with gasketless glass
- Fits through standard 36" door
- Available in gas heat

Optional Features:

- Stainless steel front, cabinet & basket
- S.A.F.E. (Sensor Activated Fire Extinguishing System)



AD-285 OPL Dryer

Why Purchase ADC AD-285?

Engineer Driven Design That is Built to Last

Our dryers showcase ADC's engineer-driven approach to design. Bearings are permanently lubricated on the motor and drive system. There are no chains used at ADC; rather, we use V-belts and pulleys for smooth, quiet, and trouble free operation. Our dryer cabinets are electrostatically powder-painted inside and out then baked at 420-degrees fahrenheit before final assembly - ensuring the hardest surface and the longest lasting finish in the industry.

Rugged Steel Door with Gasketless Door Glass

Our dryer doors are one solid piece of steel with gasketless glass. This eliminates the issue of glass falling out due to wear and tear on rubber gaskets that some manufacturers use to secure their glass. The security and durability that gasketless glass provides is essential to a successful laundromat operation.

Easy-to-Read, Multilingual Controls

We were the first to bring computer operated dryers to the market and today we continue to be a leader in applying technology to dryer operation. Our years of experience along with our accessible design, easy-to-read LED screens and our user friendly multilingual interface positions ADC as the pioneer in the laundry industry.

Your local ADC independent authorized distributor



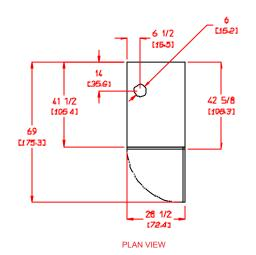
www.amdry.com

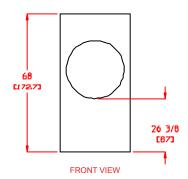
ADC AD-285

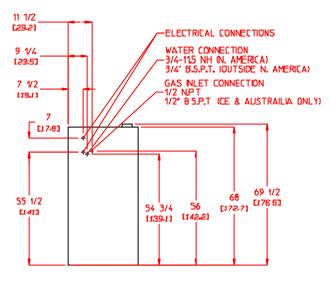
AD-285 Specifications					
Tumbler Capacity (dry weight)	30 lbs. (13.6 kg)				
Tumbler Diameter	27-1/4" (69.22 cm)				
Tumbler Depth	30″ (76.2 cm)				
Tumbler Volume	10.18 cu ft (288.27 L)				
Tumbler/Drive Motor	1/2 hp (0.37 kW)				
Blower/Fan Motor	N/A				
Door Opening (Diameter)	21-1/2" (54.61 cm)				
Door Sill Height	26-3/8" (67 cm)				
S.A.F.E. Water Connection North America Outside North America	3/4″ -11.5 NH 3/4″ B.S.P.T.				
Dryers per 20'/40' Container	14 / 30				
Dryers per 48'/53'Truck	36 / 38				
Width	28-1/2" (72.4 cm)				
Depth	42-5/8" (108.3 cm)				
Height	69-1/2" (176.6 cm)				
Airflow gas/electric 60 Hz 50 Hz	375 cfm (11 cmm) 313 cfm (8.85 cmm)				
Exhaust Connection	6" (15.24 cm)				
GAS MODEL: Approx. Net Wt. Approx. Ship Wt. Heat Input Inlet Pipe Connection	455 lbs (206.4 kg) 500 lbs (226.8 kg) 72,000 btu/hr (18,144 kcal/hr) 1/2" M.N.P.T. 1/2" B.S.P.T. (CE and Austrailia Only)				



Electrical Service Specifications						
GAS						
SERVICE		WIRE	APPROX AMP DRAW		CIRCUIT	
VOLTAGE		SERVICE	60 Hz	50 Hz	BREAKER	
120	1ø	2	8.7		15	
208	1ø	2	5.2		15	
240	1ø	2	4.8	5.8	15	
208	3ø	3	3.0		15	
240	3ø	3	3.2	3.6	15	
380	3ø	4*		2.2	15	
400	3ø	4*		2.2	15	
416	3ø	4*		2.3	15	
460	3ø	3	2.1		15	
480	3ø	3	2.1		15	







REAR VIEW



web-only document 10/10

88 Currant Road Fall River, MA 02720-4781 • 508.678.9000 • Fax: 508.678.9447 • Email: sales@amdry.com

4/2/07

www.amdry.com