# ADC AD-22

## 22-lb Capacity OPL Dryer

#### **Standard Features:**

- 22-lb. capacity
- 7.5 cu. ft basket volume
- 26,000 btu/hr heat input, 220 cfm. airflow
- Partial axial airflow
- Steel door with gasketless glass
- Only 27" wide
- Available in gas and electric
- Available in white front and cabinet

#### **Optional Features:**

- Stainless steel front, cabinet & basket
- S.A.F.E. (Sensor Activated Fire Extinguishing System)



AD-22 OPL Dryer

### Why Purchase ADC AD-22?

#### **Engineer Driven Design That is Built to Last**

Our dryers showcase ADC's engineer-driven approach to design. Bearings are permanently lubricated on the motor and drive system. There are no chains used at ADC; rather, we use V-belts and pulleys for smooth, quiet, and trouble free operation. Our dryer cabinets are electrostatically powder-painted inside and out then baked at 420-degrees fahrenheit before final assembly - ensuring the hardest surface and the longest lasting finish in the industry.

#### **Rugged Steel Door with Gasketless Door Glass**

Our dryer doors are one solid piece of steel with gasketless glass. This eliminates the issue of glass falling out due to wear and tear on rubber gaskets that some manufacturers use to secure their glass. The security and durability that gasketless glass provides is essential to a successful laundromat operation.

#### **More for Less**

The AD-22 incorporates all the state-of-the-art design features from the leader in stack dryer design-with simple controls, an easy-to-read LCD screen. The AD-22 includes efficient partial axial airflow and rugged roller supported tumblers. This space saving dryer is only 27" wide with a large capacity tumbler that can handle oversized loads. The extra large door opening makes loading and unloading easy.

Your local ADC independent authorized distributor



## www.amdry.com

# ADC AD-22

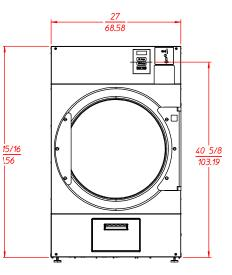
AD-22 Specifications					
Tumbler Capacity (dry weight)	22 lbs. (9.698 kg)				
Tumbler Diameter	25-3/4" (65.41 cm)				
Tumbler Depth	24-3/4" (62.87 cm)				
Tumbler Volume	7-1/2 cu ft (212.38 L)				
Tumbler/Drive Motor	1/3 hp (0.25 kW)				
Blower/Fan Motor	DRIVEN BY TUMBLER MOTOR				
Door Opening (Diameter)	21-1/2" (54.61 cm)				
Door Sill Height	12-1/2" (31.75 cm)				
Dryers per 20'/40' Container	42/84				
Dryers per 48'/53'Truck	96 / 108				
Width	27″ (68.6 cm)				
Depth	30-5/8″ (77.8 cm)				
Height	43-27/32" (111.33 cm)				
Airflow 60 Hz	220 cfm (6.23 cmm)				
Exhaust Connection	4″ (10.16 cm)				
GAS MODEL: Voltage Avail- able Approx. Net Wt. Approx. Ship Wt. Heat Input Inlet Pipe Connection	120v 1ø 2w 60 Hz 151 lbs (68.49 kg) 171 lbs (77.56 kg) 26,000 btu/hr (6,550 kcal/hr) 3/8″ M.N.P.T.				
ELECTRICAL MODEL:					
Voltage Available Approx. Net Wt. Approx. Ship Wt. Exhaust Connection (Diameter) Oven Size per pocket kW Btu/hr (kcal/hr) 4.1 13,843 (3,488) 5.0 17,065 (4,300) 5.4 18,430 (4,644)	220-240V 1ø 50/60 Hz 151 lbs (68.49 kg) 171 lbs (77.56 kg) 4″ (10.16 cm)				

\* Specifications in parentheses are metric equivalents.

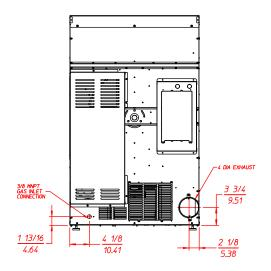
	Electrical Service Specifications					
	GAS					
	SERVICE	ERVICE PHASE WIRE	WIRE	APPROX AMP DRAW		CIRCUIT
	VOLTAGE	PHASE	SERVICE	SERVICE	60 Hz	50 Hz
	120	1ø	2	11.5		15

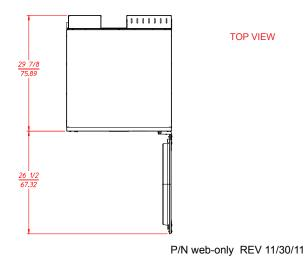
3/21/12

FRONT VIEW



#### REAR VIEW







88 Currant Road Fall River, MA 02720-4781 • 508.678.9000 • Fax: 508.678.9447 • Email: sales@amdry.com

## www.amdry.com