# **35-lb Capacity OPL Dryer**

#### **Standard Features:**

- Variable drum speed
- Pre-heat system
- Trans-axial air flow
- Fully insulated cabinet
- Double pane door glass
- Self cleaning lint screen
- Direct spark ignition
- Two point roller support
- "IMC®" intuitive micro control with auto dry system
- S.A.F.E.- Sensor Activated Fire Extinguishing System
- · Single Phase Reversing Basket
- 5 year limited warranty on parts
- · Stainless Steel basket and fronts
- Simplified Inverter Drive System
- Fits through standard 36 inch door
- Available in gas & electric





AD-35i OPL Dryer

American Dryer Corp

## **Optional Features:**

Automatic Airflow Compensator (AAFC)

Optional AAFC adjusts exhaust fan speed to improve exhaust flow with increased back pressure caused by installation issues. This exclusive patented technology adjusts fan speed and enhances dryer performance. Measurements are calculated in real-time, on an ongoing basis to optimize dry-times and efficiency.

# Why Purchase AD-35i?

#### **Performance**

The Achievement: Through innovative design the i-series dryers achieve higher performance, industry leading efficiency, shorter dry times and safer, more reliable operation. What an owner wants, an owner gets: saving money on utilities, payroll, and maintenance. Anyone can say their dryers have the best performance. The Intelligent Dryer Series has the features to prove it.

#### Reliability

Demanding owners require more than just outstanding performance for their toughest laundry environments. To accommodate owners, we designed the i-series with years of reliable operation as an absolute design necessity. A sturdy steel welded cabinet, fewer moving parts and top quality components are the foundation of the line. Costly repairs and unwanted down time are now a thing of the past. We are so confident that you'll enjoy years of reliable operation that we back every i-series dryer with a manufacturer's 5 year warranty.

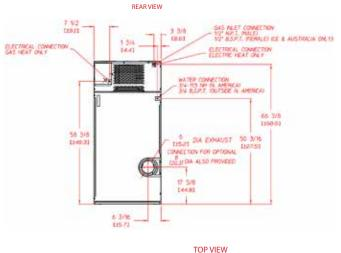
### IMC- Intuitive Micro Controls is easy to use and 100% customizable.

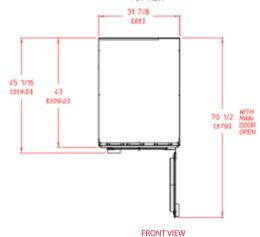
The IMC is an intelligent and simple to use control system that provides one-touch program selection. By creating a fully integrated drying system, ADC utilizes IMC to control all aspects of the drying process to minimize user error and maximize drying speed and efficiency.

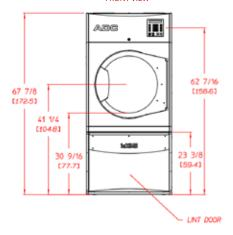


# **AD-35i**

AD-35i Specifications							
Maximu	ım Capacity (dry weight)	35 lb	15.87 kg				
Tumble	r Diameter	30"	76.2 cm				
Tumble	r Depth	29-3/8"	74.61 cm				
Tumble	r Volume	12.0 cu ft	339.80 L				
Tumble	r / Drive Motor	1 hp	0.37 kW				
Blower	/ Fan Motor	1/2 hp	0.37 kW				
Cabinet	Width	31-7/8″	80.96 cm				
Cabinet	Depth	43″	109.22 cm				
Cabinet	Height	67-7/8″	172.40 cm				
Door Op	ening (diameter)	21-1/2″	54.61 cm				
Door Sil	l Height	30-9/16"	77.62 cm				
Water Connection		3/4″-11.5 NH (North America)					
		3/4" B.S.P.T. (Outside North America)					
	per 20'/40' Container	10 / 22					
Dryers p	per 48'/53' Container	32 / 36					
υ.	OVEN SIZE	kW	BTU	Kcal			
TRI	(Voltages per table below)	11.3	38577	9716			
ELECTRIC MODEL		12.4	42310	10662			
_		13.5	46063	11607			
	Voltage Available	120-480	V 1,3ø 2,3,4w 50/60 Hz				
	Approximate Net Weight	552 lb	250.38 kg				
	Approximate Shipping Weight	585 lb	322.05 kg				
GAS MODEL	Airflow 50 Hz	340 cfm	9.63 cmm				
	60 Hz	408 cfm	11.55	cmm			
	Heat Input	70,000 Btu/hr	17,639 kcal/hr				
	Exhaust Connection (diameter)	6" / 8"	15.24 cm / 20.32 cm				
	Inlet Pipe Connection	1/2″ N.P.T. (Male)					
		1/2" B.S.P.T. (Female) (CE and Australia Only)					







#### **Electrical Service Specifications**

Electrical Service Specifications											
GAS HEAT											
SERVICE	PHASE	WIRE SERVICE	APPROX A	CIRCUIT							
VOLTAGE			60 Hz	50 Hz	BREAKER						
120	1ø	2	10.2		15						
208	1ø	2	6.8		15						
220	1ø	2	6.6	6.6	15						
230	1ø	2	6.6	6.6	15						
240	1ø	2	6.6	6.6	15						
208	3ø	3	5		15						
220	3ø	3	5.4	3	15						
230	3ø	3	5.4	3	15						
240	3ø	3	5.4	3	15						
380	3ø	4*		2.5	15						
400	3ø	4*		2.5	15						
416	3ø	4*		2.5	15						
440	3ø	3	3.1		15						
460	3ø	3	3.1		15						
480	3ø	3	3.1		15						

Electrical Service Specifications											
ELECTRIC HEAT											
SERVICE	PHASE	WIRE	kW	APPROX AMP DRAW		CIRCUIT					
VOLTAGE	FILASE	SERVICE	KVV	60 Hz	50 Hz	BREAKER					
	SINGLE PHASE HEAT SINGLE PHASE MOTOR										
220	1ø	2	11.3	58.0	56.0	80					
230	1ø	2	12.4	60.5	58.5	80					
240	1ø	2	13.5	62.9	60.9	80					
	THREE PHASE HEAT SINGLE PHASE MOTOR										
220	3ø	3	11.3	34.3	34.3	50					
230	3ø	3	12.4	35.7	35.7	50					
240	3ø	3	13.5	37.1	37.1	50					
380	3ø	4*	11.3		23.3	30					
400	3ø	4*	12.4		24.0	30					
416	3ø	4*	13.5		24.8	40					
	THREE PHASE HEAT THREE PHASE MOTOR										
220	3ø	3	11.3	35	35	50					
230	3ø	3	12.4	37	36	50					
240	3ø	3	13.5	38	38	50					
380	3ø	4*	11.3		21	30					
400	3ø	4*	12.4		21	30					
416	3ø	4*	13.5		22	30					
440	3ø	3	11.3	19		30					
460	3ø	3	12.4	20		30					
480	3ø	3	13.5	20		30					

10/22/14



P/N 451042 10/22/14

American Dryer Corp. 88 Currant Road Fall River, MA 02720-4781 • 508.678.9000 • Fax: 508.678.9447 • Email: sales@amdry.com