ADC AD-330

30-lb x 2 Capacity Coin Dryer

Standard Features:

- 30-lb. x 2 capacity
- 10.1 cu. ft. volume per pocket
- 68,000 btu/hr heat input, 400 cfm. airflow per pocket
- 100% Axial airflow
- Steel door with gasketless glass
- 6" Diameter vent connection per pocket
- 1/2" gas connection per pocket
- Independent electrical connections for each tumbler
- Only 43-7/8" deep for gas and electric
- Single coin drop
- Front serviceable
- Fits through a standard 36" door
- · Available in gas, steam and electric heat

Optional Features:

- Stainless Steel Front, Cabinet & Basket
- S.A.F.E. (Sensor Activated Fire Extinguishing System)



AD-330 Coin Stack Dryer

American Dryer Corp.

Why Purchase ADC AD-330?

Engineer Driven Design That is Built to Last

Our dryers showcase ADC's engineer-driven approach to design. Bearings are permanently lubricated on the motor and drive system. There are no chains used at ADC; rather, we use V-belts and pulleys for smooth, quiet, and trouble free operation. Our dryer cabinets are electrostatically powder-painted inside and out then baked at 420-degrees fahrenheit before final assembly - ensuring the hardest surface and the longest lasting finish in the industry.

Component Accessibility

The AD-330 is a dual pocket dryer that offers 98% component accessibility from the front of the tumbler. This feature allows the dryer to be placed against the wall without concern for regular rear maintenance. The AD-330 has a large lightweight lint drawer that is accessible and easy to clean -- only requiring cleaning once a day. It's fine, stainless steel lint screen is standard.

Rugged Steel Door with Gasketless Door Glass

Our dryer doors are one solid piece of steel with gasketless glass. This eliminates the issue of glass falling out due to wear and tear on rubber gaskets that some manufacturers use to secure their glass. The security and durability that gasketless glass provides is essential to a successful laundromat operation.

Easy-to-Read, Multilingual Controls

We were the first to bring computer operated dryers to the market and today we continue to be a leader in applying technology to dryer operation. Our years of experience along with our accessible design, easy-to-read LCD screens and our user friendly multilingual interface positions ADC as the pioneer in the laundry industry.

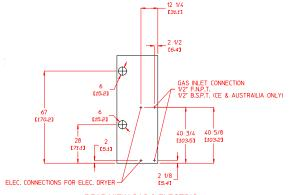
Your local ADC independent authorized distributor

ADC AD-330

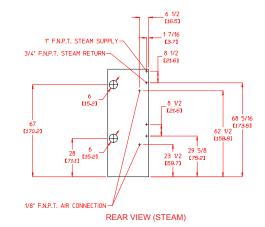
AD-330 Specifications						
·						
Tumbler Capacity (dry weight) Tumbler Diameter	30 lbs. (13.60 kg) x 2					
	27-1/4" (69.2 cm)					
Tumbler Depth	30" (76.2 cm)					
Tumbler Volume	10.1 cu ft (286.0 L)					
Tumbler/Drive Motor	1/3 hp (0.25 kW)					
Blower/Fan Motor	N/A					
Door Opening (diameter)	21-1/2" (54.6 cm)					
Door Sill Height (top pocket/bottom pocket)	52-3/8" (133.033 cm) 14-1/4" (36.195 cm)					
S.A.F.E. Water Connection	3/4" (11.5 NH) F.N.P.T. 3/4" B.S.P.T. (outside North America)					
Dryers per 20'/40' Container	14 / 28					
Dryers per 48'/53'Truck	34 / 36					
Width	29-3/4" (75.57 cm)					
Depth Gas & Electric Steam	43-7/8" (111.43 cm) 48-15/16" (124.3 cm)					
Height	78-1/4" (198.8 cm)					
Airflow gas/electric/steam 60 Hz 50 Hz	400 cfm (11.33 cmm) 333 cfm (9.44 cmm)					
Exhaust Connection	6" (15.24 cm)					
GAS MODEL: Voltage Available Approx. Net Wt. Approx. Ship Wt. Heat Input (per pocket) Inlet Pipe Connection	100-240v 1ø 2w 50/60 Hz 793 lbs (359.7 kg) 860 lbs (390.1 kg) 68,000 btu/hr (17,135 kcal/hr) 1/2"E.N.P.T. 1/2"B.S.P.T. (CE and Australia Only)					
ELECTRIC MODEL: Oven Size per pocket kW Btu/hr (kcal/hr) 15 51,228 (12,910) Voltage Available Approx. Net Wt. Approx. Ship Wt.	208-416v 1,3ø 2,3,4w 50/60 Hz 793 lbs (359.7 kg) 860 lbs (390.1 kg)					
STEAM MODEL: * Voltage Available Approx. Net Wt. Approx. Ship Wt. Steam Consumption (per pocket) Operating Steam Pressure Compressed Air Connection Compressed Air Volume Boiler Horsepower (per pocket) Supply Connection Return Connection	100-240v 1ø 2w 50/60 Hz 837 lbs (379.7 kg) 884 lbs (401.0 kg) 101 lbs/hr (45.8 kg/hr) 125 psi max. (8.6 bar) 1/8"F.N.P.T. 0.5 cfh (0.014 cmh) 2.9 Bhp 1"F.N.P.T 3/4"F.N.P.T					

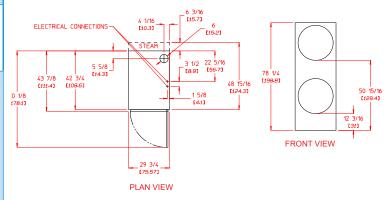
Specifications in parentheses are metric equivalents.
*Dryer must be provided with clean, dry and regulated 80 psi +/- 10 psi (5.51 bar +/- 0.69 bar) air supply.

Electrical Service Specifications								
SERVICE VOLTAGE	PHASE	WIRE SERVICE	OVEN kW	APPROX AMP DRAW		CIRCUIT		
				60 Hz	50 Hz	BREAKER		
100	1ø	2		7.8	8.0	15		
115	1ø	2		7.8		15		
208	1ø	2		4.8		15		
220	1ø	2			3.6	15		
240	1ø	2		4.4	4.3	15		



REAR VIEW GAS & ELECTRIC





Electrical Service Specifications								
ELECTRIC								
SERVICE	PHASE	WIRE SERVICE	OVEN kW	APPROX AMP DRAW		CIRCUIT		
VOLTAGE				60 Hz	50 Hz	BREAKER		
208	1ø	2	15	76.9		110		
240	1ø	2	15	66.9	66.8	90		
208	3ø	3	15	46.4		70		
220	3ø	3	15		43.7	60		
240	3ø	3	15	40.5	40.4	60		
380-440	3ø	4*	15		27.1	45		
416	3ø	4*	15		25.1	45		
480	3ø	3	15	23.1		45		



P/N 451025 10/10

6/22/12